


## PES-100-PW SERIES



## **Features**

- Energy efficient
- Corrosion resistant body
- Built-in flow control
- 6' power cord
- 4' maximum lift
- 5 watts
- Discharge accepts 3/8" or 1/2" I.D. tubing

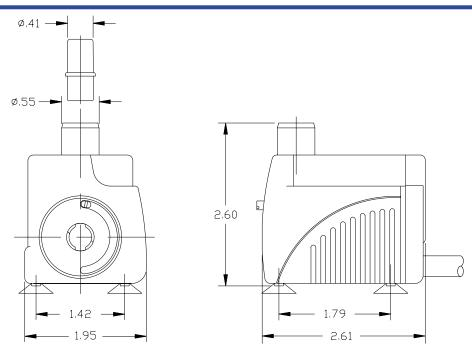
#### Construction

- Motor Wet-Rotor (Hysteresis) Epoxy Encapsulated
- Intermittent Liquid Temp. up to 120° F
- Discharge 3/8" or 1/2" Slip
- Housing Glass filled polyester
- Cover Glass filled polyester
- Volute ABS
- Impeller Polyester
- Screen ABS

This wet-rotor pump, often referred to as a magnetic-drive pump by other manufacturers, utilizes an epoxy-encapsulated motor and plastic housing. A permanent magnet is attached to the impeller. The magnet acts as the rotor would in a conventional motor. The water being pumped surrounds the rotor, thus the term "wet-rotor". It is seal-less and oil-less. This pump works well in water garden, statuary and some industrial applications. It is compact in design and is the most energy efficient type of pump Little Giant manufactures. The other side of this efficiency is very little starting torque. Therefore, the pump does not produce as much pressure and will not pump water as high as its epoxy-encapsulated, direct-drive counterpart.

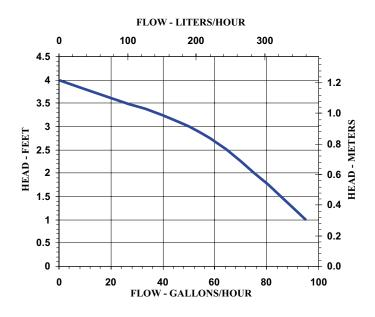
# Little Clant Rump Co.

## PES-100-PW SERIES



#### **Specifications**

Model	Item								Performance	(GPH @ Head)	Shu	t Off	Pwr. Cord	Weight
No.	No.	Discharge	Listings	HP	Volts	Hertz	Amps	Watts	1'	3'	Feet	PSI	(ft)	(Lbs.)
PES-100-PW	566605	3/8" or 1/2" Slip	UL/CSA	N/A	115	60	0.1	5	95	50	4	1.7	6	1.20
PES-100	519580	3/8" or 1/2" Slip	UL/CSA	N/A	115	60	0.1	5	95	50	4	1.7	6	1.20



## **Replacement Parts**

Filter, Foam	119551
· · · · · · · · · · · · · · · · · · ·	
Plate, Filter	119552
Impeller Assy	599089
Screen	119554
Volute/Plate	119556
Feet/Discharge	119557

## Little Giant Pump Co.

PO Box 12010 Phone: 405.947.2511 Okla. City, OK 73157 Fax: 405.228.1550 **www.LittleGiantPump.com**